
Dawood Public School Pre-Primary Section (Session 2018-19) Summer Vacation Homework



Dear children,

One more wonderful year has passed and yet another summer break is upon us. It is now time to unwind, relax and have fun. However, you know that learning happens all the time, in all the seasons. Your teachers have designed many creative and nifty assignments for you to do over the long summer break. This will enable you to make your holidays constructive and also lead you to realise your untapped potential. These assignments are made in such a way that not only will you learn amazing new things, but you will also become an active and confident thinker. Your curiosity will be piqued and you are guaranteed to have an enjoyable experience while you are at it.

So relax, enjoy, stay hydrated and get those thinking caps on. Come back refreshed and ready to take on another amazing year ahead.

Regards

Mahvash Roshani Principal

# <u>Task 1:</u> Reading Skills

### 1. Practice Sounds Aa-Zz

Keep reinforcing sounds of alphabet through the following games and web links.

- One player says 'I spy with my little eye, something beginning with the sound \_\_\_\_.' The other player guesses what it could be. Clues may be given.
- Refer to the wonderful site: <u>http://www.starfall.com/</u> for hours of phonetic fun.
- Here is another great site: <u>https://www.oxfordowl.co.uk/for-home/advice-for-parents/reading-at-home/</u>
- <u>http://www.e-learningforkids.org</u>
- <u>http://www.abcya.com</u>

### 2. Love of reading

Read out aloud to your child every day for at least 20 minutes.

<u>Task 2:</u>

**My Best Handwriting** 

Draw or paste picture to show about 'Myself':





### <u>Task 3:</u>

**My Creativity** 

• Decorate cake for your friend's birthday:

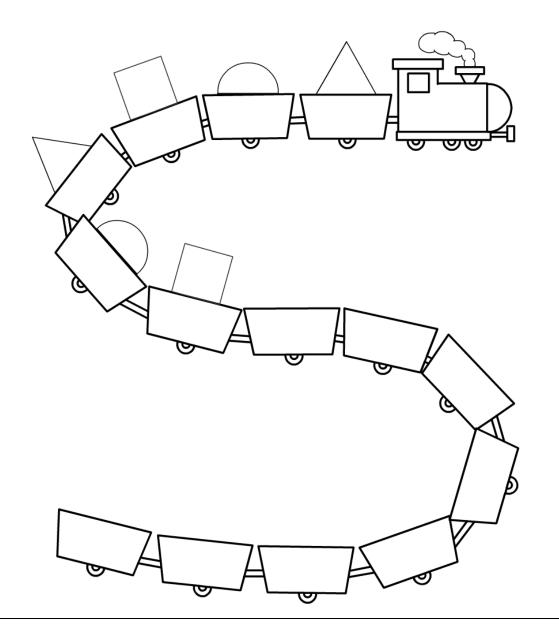


• Design a Thank you card for your mother:

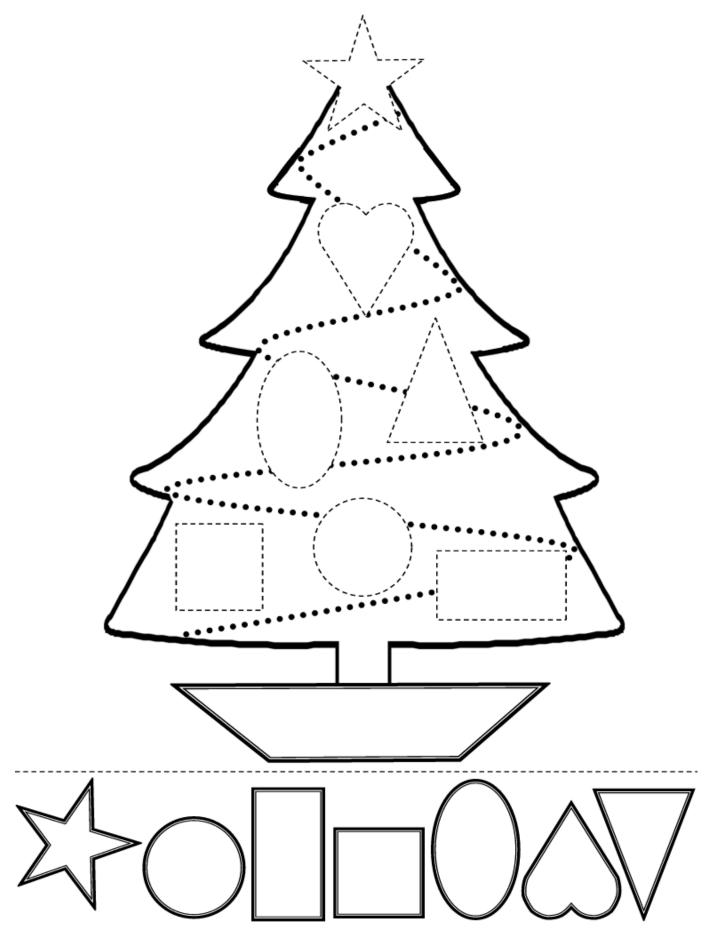
On a computer paper, design a birthday card for your mother. Be as creative as possible.

# <u>Task 4:</u> Shapes activities

DRAW CARGO IN THE SAME SEQUENCE AS IN BEGINNING.




Cut and paste the shapes to decorate the tree:




## <u> Task 5:</u>

### Maze

Help the astronaut to reach the space:






# Help the little chick home.

Follow the tracks with your pencil. If you take the wrong path Mr. Fox will eat the little chick.

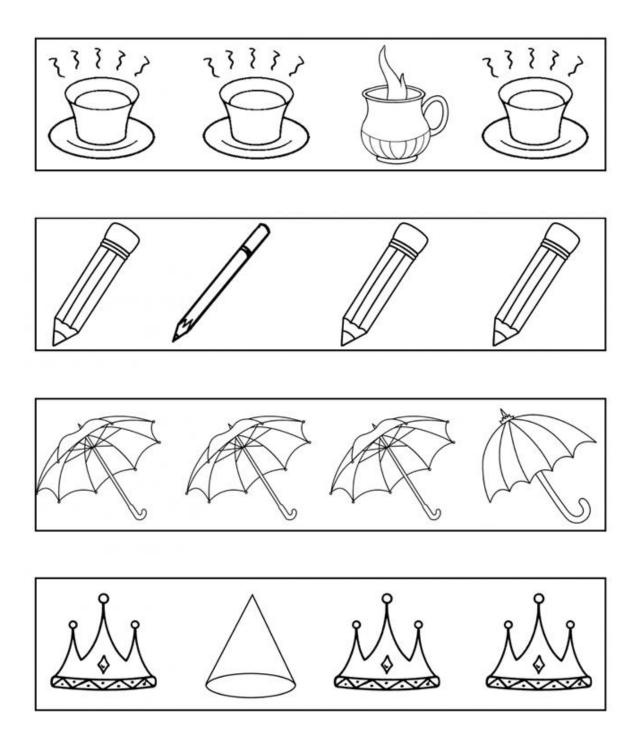
## <u> Task 6:</u>

Find the differences:

• Spot the difference (any 5 ):




• Tick ✓ the odd one:



<u>Task 7:</u> Summer activities

Colour by numbers:



Color the summer images.




# <u> Task 9:</u>


### **Practice:**

- Sky letters, root letters and grass letters (a-z) in four lines.
- Counting 0-100

سر گرمی (پروجیک )

س۔ آسان پر نظر آنے والی چیز وں کی تصاویر بنائیں۔





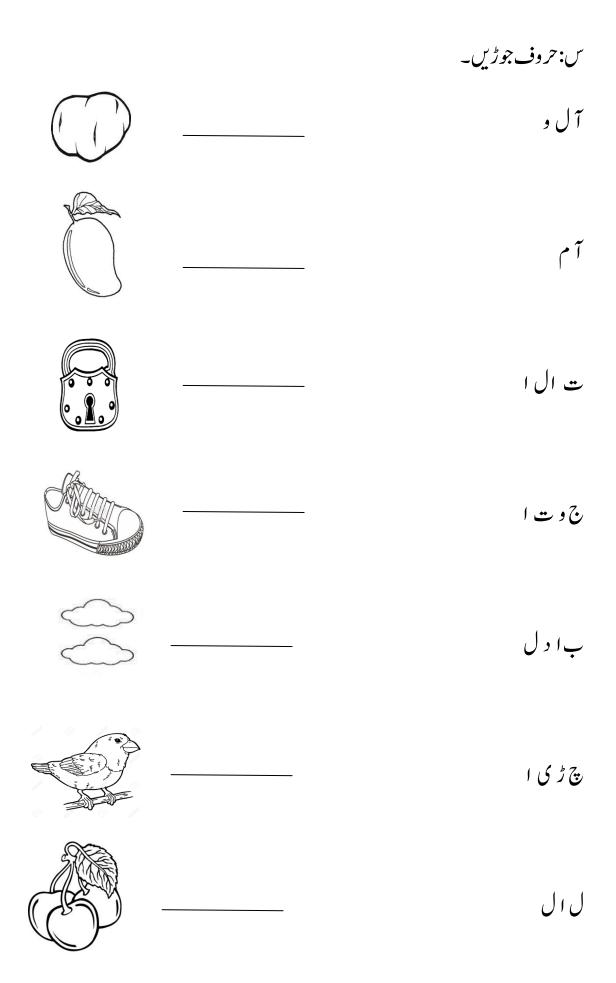
س:ایک سے دس تک گنتی لکھیں۔

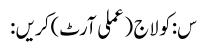







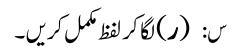





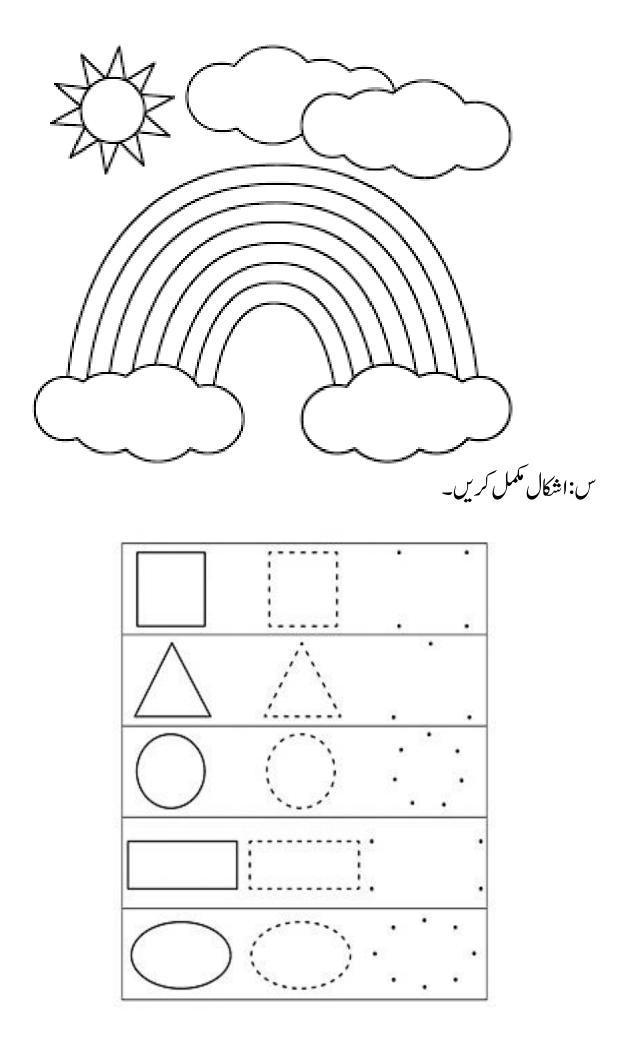












	دیئے گئے ناموں کو کاٹ کر ان کی صحیح جگہ پر لگائیں۔							
بٹن	مفلر	ہاتھ	گال	ناک	ا نکھ	ڻو پي		

